


Ihanksqiving <u>Listen</u> and I

Listen to adult read directions. Check off the box after completing each direction.

- Circle the turkey.
- Color the pumpkin orange.
- 3 Color the leaf green.
- Draw a line under the mashed potatoes.
- Draw an'X' on the rolls.
- Color the pie brown.





Fall


<u>Listen and Learn</u>


Listen to adult read directions. Check off the box after completing each direction.

- 1 Color the acorn brown.
- 2 Color the apple red.
- 3 Circle the hot chocolate.
- 4 Draw a line under the corn.
- Color the pumpkin green.
- 6 Draw an'X' on the sq.uirrel.

1 Color the pumpkin green.








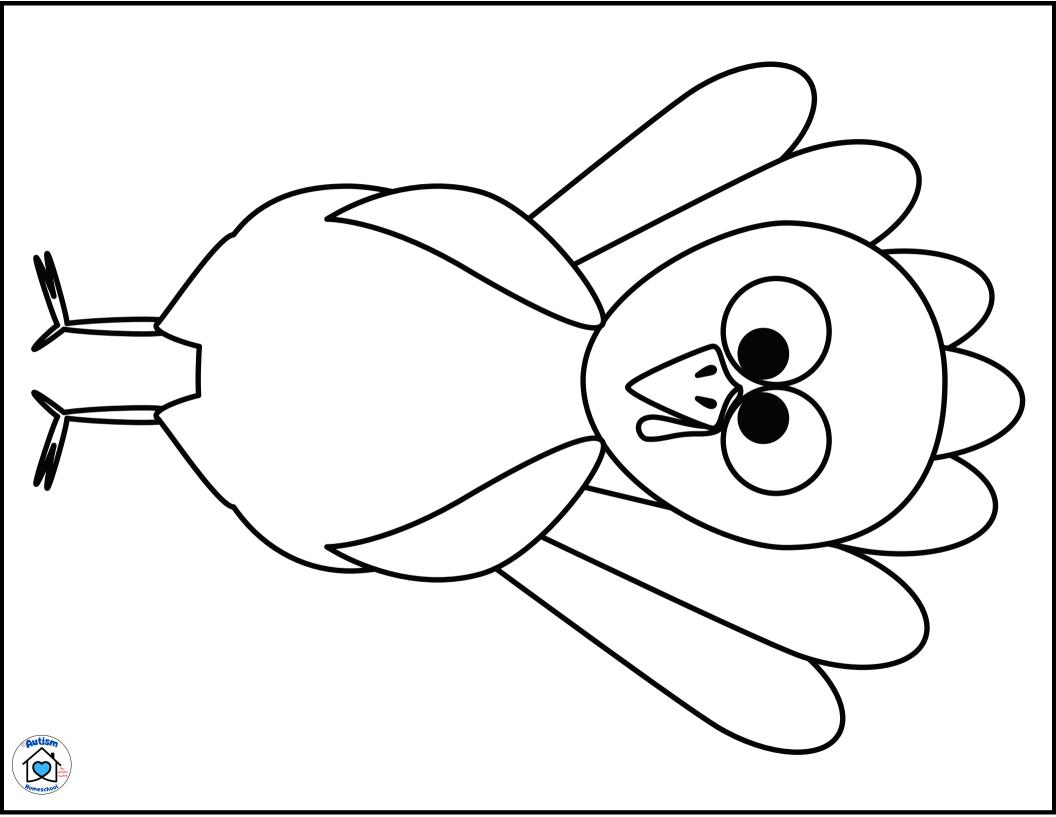
Turkey Disguise!

Come up with a creative disguise to hide the turkey!


Ideas: your favorite cartoon character, super hero, or princess.







GUIDED READING AND COLORING




Directions:

Point to tracking dots under each word while you read.


2 Color the picture.

I see a turkey.






I see a turkey.





I see mashed potatoes.






I see stuffing.



I see rolls and butter.




I see gravy.






I see cranberries.





I see pumpkin pie. Yum!







Happy Thanksgiving!







This product was made for Love & Co. Therapeutic Interventions.

https://blog.loveandcompanytherapies.com/

Thank You!





THANK YOU FOR DOWNLOADING THIS PRODUCT. YOUR FEEDBACK IS IMPORTANT TO ME. I LOVE HEARING SUGGESTIONS ON HOW I CAN HELP STUDENTS.

This product is copyrighted by Autism Homeschool by Kristie Owens, owned by My Three with ASD, LLC.
It is designed for a single classroom or family use only.

No part of this book may be reproduced in any form or by any electronic or mechanical means, including information storage and retrieval systems, without permission in writing from the publisher, except by reviewers, who may quote brief passages in a review.

www.mythreewithasd.com